

Prof. Dr. Bernd Wilfling Empirical Methods (040164 SS 2020) No. of responses = 21

Overall indicators				
3. Dozent und Didaktik	1 2 3 4 5 6 7	٠	av.=5,3 dev.=1,2	
4. Additional module: Course materials	- 1 2 3 4 5 6 7	+	av.=5,2 dev.=1,1	
5. Additional module: Else	1 2 3 4 5 6 7	+	av.=5,6 dev.=1,2	
6. Digital teaching under COVID 19	1 2 3 4 5 6 7	+	av.=4,4 dev.=1,6	
8. Adjustment to new situation	- 1 2 3 4 5 6 7	+	av.=3,9 dev.=1,6	
9. Experiences	- 1 2	+	av.=1,5 dev.=0,4	
^{2.2)} PLease indicate your current semester of study				
1st semes	ter (19%	n=21	
2nd semes	ter (61.9%		
3rd semes	ter	14.3%		
4th semes	ter 🗍	4.8%		
5th semes	ter	0%		
6th semes	ter	0%		
7th semes	ter	0%		
8th semes	ter	0%		
> 8th semes	ter	0%		
Please indicate the faculty of your degree programme which requires FB 04 School of Business and Economic Programme which requires FB 04 School of Business and Economic Programme which requires FB 04 School of Business and Economic Programme which requires FB 04 School of Business and Economic Programme which requires FB 04 School of Business and Economic Programme which requires FB 04 School of Business and Economic Programme which requires FB 04 School of Business and Economic Programme which requires FB 04 School of Business and Economic Programme which requires FB 04 School of Business and Economic Programme which requires FB 04 School of Business and Economic Programme which requires FB 04 School of Business and Economic Programme which requires FB 04 School of Business and Economic Programme which requires FB 04 School of Business and Economic Programme which requires FB 04 School of Business and Economic Programme which requires FB 04 School of Business and Economic Programme which requires FB 04 School of Business Action Programme Which Programme] 100% 	n=21	
^{2.7)} Subject at FB04			n=20	
Business Administrati		0%	11-20	
Information Systems (Mast		0%		
Economics (dual major Bachel		0%		
Political Science and Economic	_	0%		
Public Poli		5%		
Public Sector Innovation and eGovernan		0%		
Economics (Bachelor/Maste		95%		
Economics and La		0%		
Information Systems (Bachele	or)	0%		
Economic Education/Political Scien	ce	0%		
oth	ner	0%		
^{2,20)} Please indicate the degree, diploma or certificate for which you are currently studying.				
Mas		100%	n=21	

07.08.2020 EvaSys Evaluation

1.0	^{3.13)} On a scale ranging from 1.0 (very good) to 5.0 (unacceptable), I would grade the course				
1.7	1.0	5% n=20			
2.0	1.3	5%			
2.3	1.7	35%			
2.7	2.0	25%			
3.0	2.3	25%			
3.3	2.7	0%			
3.7 0% 4.0 0% 5.0 0% How many hours did you spend every week on preparation and post-preparation for the course? 0 0% 1 15% 2 50% 3 55% 4 15% 5 5 5% 6 5 5% 6 5 5% 7 0%	3.0	5%			
4.0 0% 5.0 0% How many hours did you spend every week on preparation and post-preparation for the course? 0 0% n=20 1 15% 2 50% 3 5% 4 15% 5 5% 6 5% 6 5% 7 0%	3.3	0%			
5.0 0% How many hours did you spend every week on preparation and post-preparation for the course? 0 0% 1 15% 2 50% 3 55% 4 15% 5 5 5% 6 5 5% 6 0 5% 7 0%	3.7	0%			
How many hours did you spend every week on preparation and post-preparation for the course? 0 0% 0% 1 15% 2 50% 3 5% 4 15% 5 5% 6 5% 6 0 5% 7 0%	4.0	0%			
0 0% n=20 1 15% 2 50% 3 5% 4 15% 5 5% 6 5% 7 0%	5.0	0%			
9	1	5% 50% 5% 5% 5% 6% 6% 6%			

07.08.2020

Profile

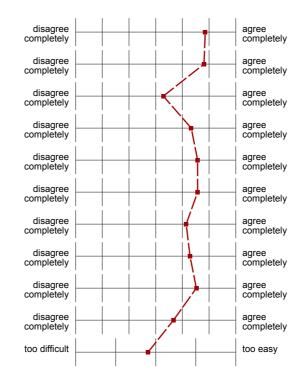
Subunit: FB04 Wirtschaftswissenschaftliche Fakultät

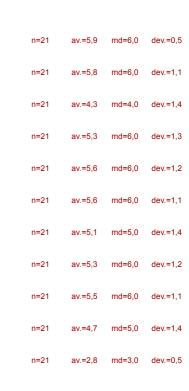
Name of the instructor: Name of the course: (Name of the survey) Prof. Dr. Bernd Wilfling Empirical Methods

Values used in the profile line: Mean

3. Dozent und Didaktik

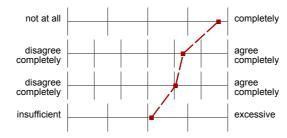
- 3.1) The course provided me with a good overview of the topics covered.
- 3.2) The teacher often used examples that helped me understand the course content.
- 3.3) In my opinion the teacher responded adequately to students' questions and comments.
- 3.4) The course content was presented in a way that aroused my interest.
- 3.5) During the course I was able to follow the structure at all times.
- ^{3.6)} In my opinion the teacher's time management was good.
- 3.7) The course made me look forward to deeper involvement in certain course content in the
- 3.8) The course content was presented in such a way that I was able to understand it well.
- 3.9) The course content was presented in such a way that interconnections between the topics covered became clear to me.
- 3.10) I received concrete information regarding postpreparation of the course content.
- 3.12) For me, the presentation and communication of the course content was...





4. Additional module: Course materials

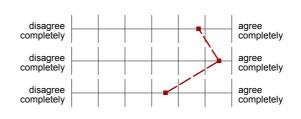
- 4.1) The material used was provided in the Learnweb.
- 4.2) The media used by the teacher helped me understand the course contents.
- ^{4.3)} I found the additional materials provided useful.
- 4.4) I consider the amount of material provided during the course...

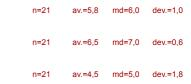


n=17	av.=4,8	md=5,0	dev.=0,4
n=21	av.=5,3	md=5,0	dev.=1,1
n=21	av.=5,0	md=5,0	dev.=1,2
n=21	av.=3,1	md=3,0	dev.=0,8

5. Additional module: Else

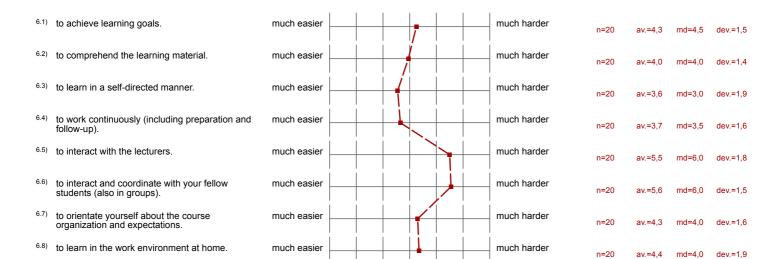
- .1) The teacher clearly stated the goals of the course, allowing me to easily follow the course.
- 5.2) I had the impression that the teacher was always well prepared.
- 5.3. The teacher used activating elements in the course, enabling me to learn actively and productively.





07.08.2020

6. Digital teaching under COVID 19



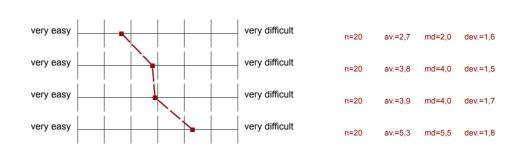
7. Workload

7.1) I perceive the digital format of this course as more strenuous less strenuous n=20 av.=4,0 md=4,0 dev.=1,4

7.3) Did you change the number of courses attended compared to the previous semesters?

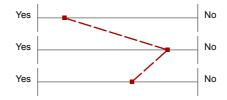
8. Adjustment to new situation

- 8.1) Technically (e.g. learning new software, additional hardware, technical problems, network problems)
- 8.2) Time management (more disciplined time management, postponement behavior / procrastination)
- 8.3) Organizationally (e.g. finding a quiet workplace, coordinating with colleagues, group work)
- 8.4) Socially (e.g. less or more limited social contacts)



9. Experiences

- 9.2) Were the chosen teaching formats in this course (synchronous, e.g. Zoom meeting, asynchronous, e.g. Powerpoint slides with
- 9.4) Was there enough interaction with the lecturer?
- 9.6) Was there enough interaction with other students?



n=18 av.=1,2 md=1,0 dev.=0,4

n=16 av.=1,8 md=2,0 dev.=0,4

n=17 av.=1,6 md=2,0 dev.=0,5

Profile Line for Indicators

Subunit:

FB04 Wirtschaftswissenschaftliche Fakultät

Name of the instructor: Name of the course: (Name of the survey) Prof. Dr. Bernd Wilfling Empirical Methods

3. Dozent und Didaktik

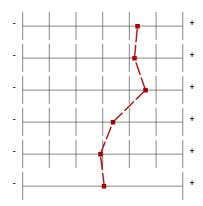
4. Additional module: Course materials

5. Additional module: Else

6. Digital teaching under COVID 19

8. Adjustment to new situation

9. Experiences



av.=5,3	dev.=1,2
av.=5,2	dev.=1,1
av.=5,6	dev.=1,2
av.=4,4	dev.=1,6
av.=3,9	dev.=1,6
av.=1.5	dev.=0.4